

SEWAGE AND WASTEWATER PUMPS

316 STAINLESS STEEL PUMPS SFQ SERIES

304 STAINLESS STEEL PUMPS SQ SERIES

Electric Submersible Pumps • Engine Powered Pumps • Accessories





TSURUMI **SFQ Series and SQ Series** Stainless Steel Pumps are Rust Free and Corrosive Resistant.

SFQ Series

SQ Series

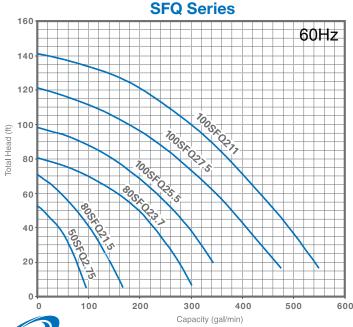
SFQ Series Features

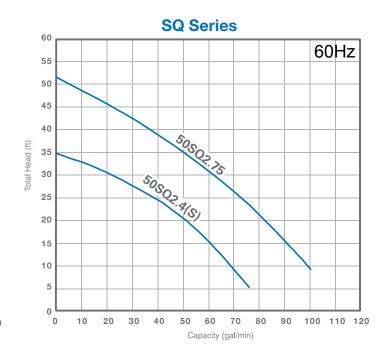
- All the metal components that come in contact with liquid are SS 316 Stainless Steel.
- · Viton elastomers
- Double inside mechanical seals with Silicon
 Carbide faces, running in an oil filled chamber and
 further protected by an exclusionary lip
 seal, providing the most durable seal available.
- Optional TOS all 316 SS Slide rail system is available for models from 7 1/2 - 15hp.
- The SFQ pumps have a seal pressure relief system. This system features an independent pump casing separate from the oil casing in which the mechanical seal is housed.

SQ Series Features

- All components including motor frame are made of SS 304 Stainless Steel.
- · Non-toxic white mineral oil is used as the lubricant.
- The flow-through design and heat resistant Silicon Carbide Mechanical Seals allow extra resistance in the event of run-dry situations.
- CTP built in motor protector senses excess heat and amperage draw built up in the motor.
- Semi-vortex, stainless steel impeller passes solids and stringy material without clogging and increases wear resistance when pumping abrasive particles.

Performance Curves



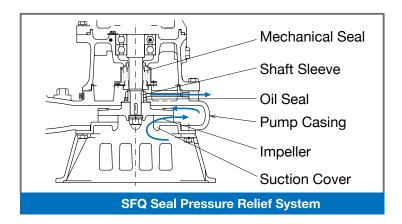




SFQ Series Material

304 Stainless Steel Impeller: Impeller: 316 Stainless Steel Casing: 304 Stainless Steel Casing: 316 Stainless Steel Mechanical Seal: Silicon Carbide Mechanical Seal: Silicon Carbide Motor Frame: 304 Stainless Steel Motor Frame: 316 Stainless Steel 304 Stainless Steel Shaft: Shaft: 316 Stainless Steel Fasteners: 304 Stainless Steel Fasteners: 316 Stainless Steel

Cable: PVC Sheath, Chloroprene Sheath Cable: PVC Sheath, Chloroprene Sheath



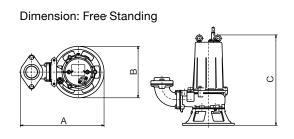


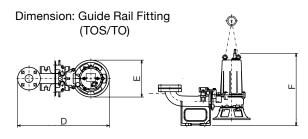
SQ Series Material

SFQ/SQ Series Specification

Model	Discharge Size (inch)	Phase	Motor Output (HP)	Voltages	Dimensions (inch) Free Standing Models TOS Guide Rail Models						Cable length (ft)	Free Standing Weight	*Guide Rail Fitting
					A	B B	C	D	E	F	longin (it)	(lbs.)	(lbs.)
50SFQ2.75	2	3Ø	1	440	9 15/16	7 11/16	15 5/8	N/A	N/A	N/A	32	49	N/A
80SFQ21.5	3	3Ø	2	440	12 15/16	8 11/16	19 1/16	N/A	N/A	N/A	32	79	N/A
80SFQ23.7	3	3Ø	5	440	14 1/8	10 1/8	21 5/16	N/A	N/A	N/A	32	115	N/A
100SFQ25.5	4	3Ø	7.5	440	25	14 3/16	33 1/4	31 13/16	14 3/16	21 5/8	32	273	249
100SFQ27.5	4	3Ø	10	440	25	14 3/16	33 1/4	31 13/16	14 3/16	21 5/8	32	271	247
100SFQ211	4	3Ø	15	440	25	14 3/16	35 1/8	31 13/16	14 3/16	21 5/8	32	315	291
50SQ2.4S	2	1Ø	1/2	115	7 1/16	7 1/16	14 5/16	N/A	N/A	N/A	32	29	N/A
50SQ2.75	2	3Ø	1	220/440	7 1/16	7 1/16	14 5/16	N/A	N/A	N/A	32	31	N/A

※ Pump weight only







The Pump Technology That The World Trusts.



Tsurumi introduced its international strategy in the 1960s. Our technical capabilities gained recognition first in Asia in the 1970s and then in the United States and Europe in the 1980s.

Following the initial steps, our international division successfully penetrated many worldwide markets including: construction, civil engineering, mining, industrial, wastewater, sewage treatment, and flood control.

Today Tsurumi has expanded its base of operations and is active in 45 countries and regions. In addition to supporting a variety of work sites, our high-performance pump products are widely used in large-scale national projects where they surpass expectations. Reliable performance is our first priority.





TSURUMI (AMERICA), INC.

1625 Fullerton Court Glendale Heights, IL 60139 Tel: 1-888-878-7864 (Toll-Free)

1-630-793-0127 Fax: 1-630-793-0146



TSURUMI (AMERICA), INC. WEST

6216 West 9790 South West Jordan, UT 84081

Tel: 1-800-748-4458 (Toll-Free)

1-801-563-5910 Fax: 1-801-563-5911 For Sales, Service, and Specifications, call:

1-888-TSURUMI (878-7864) 1-800-748-4458 (Utah Office)

Your Dealer

OCT10-SWW-WEB/DIS